Sanitary facilities for campsites





Toilet partitions and privacy screens

Vanity units and hair drying stations

Shower partitions

Wet room doors

Sculleries

Accessories

Variations of accessories

8-12 13-16 17-19 20-21 22

4-7

23

BEFORE WE EXPECT TRUST FROM OUR CUSTOMERS, WE PROVIDE EVIDENCE that's as!

ENVIRONMENT & SUSTAINABILITY that's us!

Sustainable management and careful use of resources are a matter of course for us and part of our corporate philosophy. This basic idea is consistently integrated and lived in our work processes.

We are proud to be the first certified manufacturer of partition systems and lockers in Germany to operate according to the FSC[™] and PEFC guidelines.

PEFC - registered

We pay attention to a sustainable supply chain in which our products are procured under ecological, economic and socially just aspects.

FSC[™] - certified

As the first certified manufacturer in the area of partition systems and lockers in Germany, we make an active contribution to the protection of our earth with this future-oriented procurement method. We supply almost our entire range from sustainable wood in accordance with the specifications of the FSC™.





On request the products are available with FSC[™] certification



With our design-oriented and innovative products, we convince not only our customers, but also national and international committees.



MADE IN GERMANY that's us!

Our products are manufactured for you at the company site in Horhausen, Rhineland-Palatinate. This is the only way we can guarantee the high guality standards we set for our products.



PREQUALIFIED that's us!

We are registered in the list of prequalified construction companies with the number 010.049740, proving that we are qualified for the products and services we offer.



INNOVATIVE & DESIGN-ORIENTED that's us!








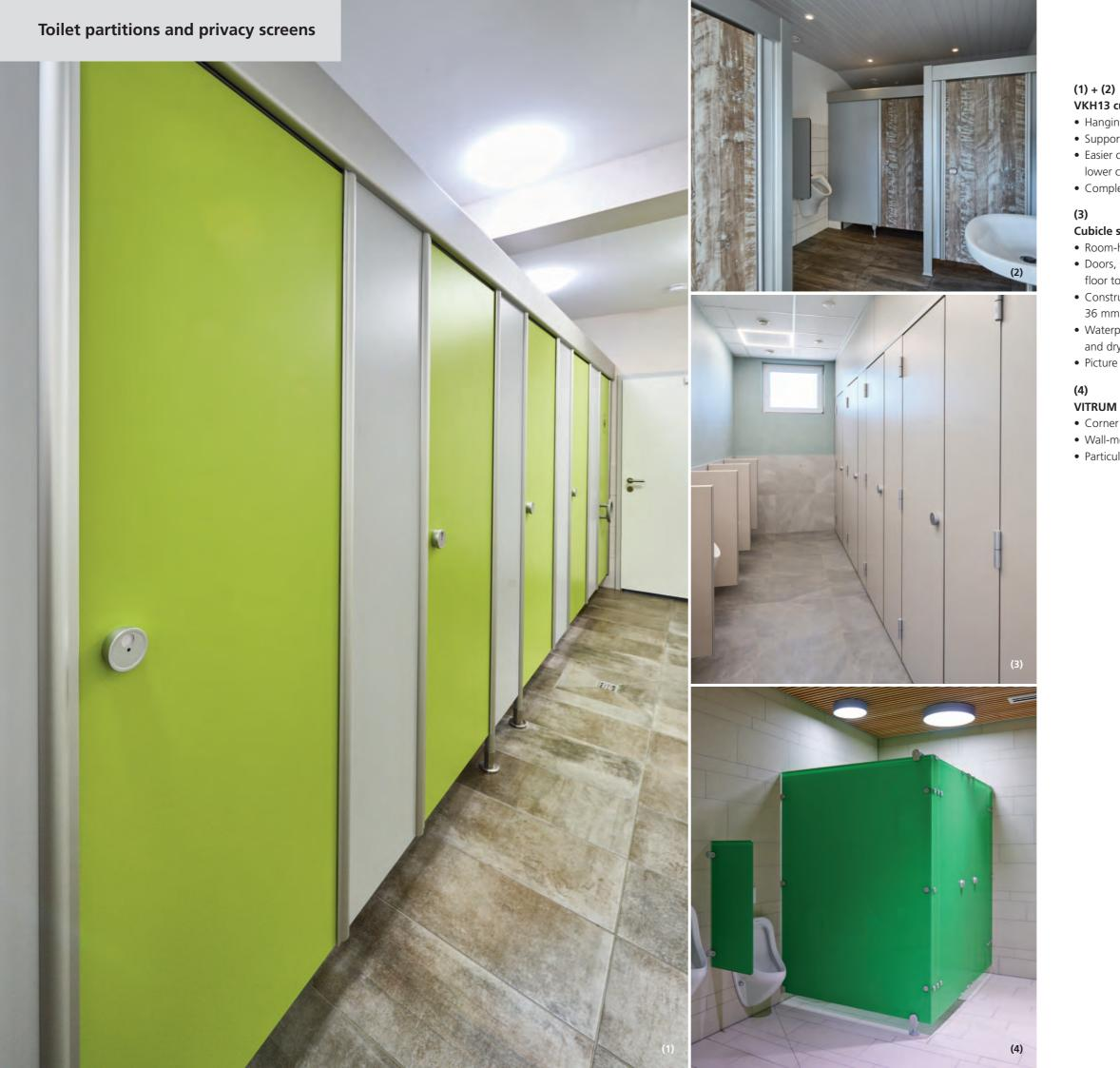


Toilet partitions and privacy screens





Stylish and elegant partitioning.



VKH13 cubicle system

- Hanging construction made of 13 mm HPL solid core panels
- Support feet can be reduced to a minimum • Easier cleaning and maintenance, considerably
- lower cleaning costs
- Completely waterproof

Cubicle system type EF-3 ALTUS

- Room-high solution for maximum privacy
- Doors, side and partition walls are closed from
- floor to ceiling
- Construction from high-quality sandwich elements,
- 36 mm thick with HPL surface
- Waterproof construction, therefore ideal for wet
- and dry areas
- Picture shows outward-opening doors

VITRUM II glass toilet partition

• Corner cubicle made of (ESG-H) safety glass • Wall-mounted glass privacy screens • Particularly easy to clean

Toilet partitions and privacy screens





(1) + (2)

(3)

(4)

Cubicle system type EF-3 JUMP

- Made of 36 mm thick sandwich elements with HPL surfaceRecessed supports and headrail give a floating look
- No support feet visible in the front
- Floor clearance ensures a quick and effective cleaningFlush front
- Wall connections are done as shadow gaps
- Hardware made of high-quality anodised aluminium
- Fully waterproof construction
- Suitable for wet and dry areas
- Large variety of decors and colours
- Customised motif prints are possible
- System will be produced acc. to the building site dimension

Cubicle system type EF-3

- Made of 36 mm thick sandwich elements
- 3 mm thick HPL layer on both sides and internal
- torsion-resistant aluminium frame
- Completely waterproof
- Very high stability
- Damping rubber ensures noiseless closing of the doors
- Flush-mounted front panels with excellent easy-clean design
- Wide range of colours and design options

Cubicle system type SVF30 JUMP

- Consisting of 30 mm thick chipboard panels
- Ideal for dry rooms
- Recessed feet and recessed top profile create
- a floating appearance
- Flush-mounted front panels
- Easier cleaning and maintenance, considerably
- lower cleaning costs
- Wall connections using shadow gaps
- (not possible with brickwork)
- Wide range of colours and design options



(1)

Privacy screens made of glass

- Wall hanging construction
- Made of enamelled safety glass (ESG-H)
- Mounting by means of discreet aluminium or stainless steel brackets
- Hygienic and easy to clean
- Waterproof
- Easy floor cleaning due to the construction
- Colour selection according to RAL colour chart
- Motif prints optionally possible
- Privacy screens will be produced acc. to the building site dimension

(2)

Privacy screens type EF-3

- Wall-hanging privacy screens
- Made of 36 mm thick sandwich elements with HPL surface
- Easy to clean and maintain
- Installed with durable aluminium holders
- Reinigungsfreundlich und pflegeleicht
- Wide range of colours available
- Motif prints are optionally available
- Privacy screens will be produced acc. to the building site dimension

(2) Privacy screens type SV30

- Wall-mounted privacy screens
- Made of 30 mm thick chipboard
- ABS strips and panels in the same colour
- Installed with durable aluminium holders
- Wall-mounted structures without bottom support feet are particularly hygienic, since floor cleaning can then be faster and more efficient
- Wide range of colors available
- Motif prints are optionally available
- Privacy screens will be produced acc. to the building site dimension

(3)



Privacy screens type VK13

- Wall-mounted privacy screens
- Made of 13 mm solid grade laminate
- Revolving edge is always black
- Installed with durable aluminium holders
- Waterproof
- Wall-mounted structures without bottom support feet are
- particularly hygienic, since floor cleaning can then be faster
- and more efficient
- Wide range of colors available
- Motif prints are optionally available
- Privacy screens will be produced acc. to the
- building site dimension

Vanity units and hair drying stations





Stylish and elegant partitioning.

-

.

CON

0

CI

TILLE

S.S

60

0

0

Vanity units made of glassComplete construction made of safety glassSuitable as a niche solution • Mirrors on rear wall, side wall, and ceiling

Vanity units and hair drying stations

(1)
Vani
Pe
Hf
Cu
in
di
W
Sr
Di
La
(2)
W

To
 (3)
 Van
 Es
 W
 Va

Ve
E>
D





-

Vanity unit made of 13 mm thick HPL solid grade panels

- Perfectly combinable with the WC partitions made of HPL as well as other WC partitions from our series
 Customised production, therefore ideally suited to individual customer requirements, e.g. vanity units with different heights
- Waterproof, scratch-resistant and shock-proof
- Smooth, seamless surfaces for quick cleaning
- Durable and well-kept appearance
- Large variety of decors, colours and motif prints available

Wall-mounted construction installed in a nicheTop washbasin freely selectable

Vanity units and shelves made of solid surface material

- Especially easy to clean due to jointless construction,
- which extends to the back wall
- Very comfortable haptic
- Exceptionally attractive design
- Design and dimensions can be individually adapted
- Integration of a wide variety of washbasin types possible

Vanity units and hair drying stations

....

- Hair drying stations.
 Individually customisable and tailored to the overall design
 Large selection of colours and materials Robust and durable constructions
- Easy to clean

(2)

(1)

Harmoniously integrated vanity unit solution type VKW made of high-quality, waterproof HPL solid grade panels

(1)

(2)





Unified design for a harmonious atmosphere

- VKW vanity units are perfectly combinable with the WC partitions made of HPL
- Wall-mounted attachment is made by using sturdy brackets
- Fitted into a niche with rear upstand
- The cut-outs are precisely adapted to the washbasin dimensions

Multifunctional vanity unit system

- Waterproof, robust and easy to clean system with generous storage space, can also be used as a changing table
 Washbasin also serves as a baby bath tub
- Shelves and base lockers offer additional storage space

Attractive glass design

• The washbasin system and changing room made of high-quality (ESG-H) safety glass are easy to clean and perfectly integrated into the overall concept



Rear wall vanity unit. This can be equipped with a rabbet for the elegant and flush mounting of a mirror if desired.



Vanity unit door with round opening. Doors are equipped either with handles or with a cylinder lock.





Vanity unit door with access flap for paper towels. Just one of many design options.

Shower partitions









(1) (2)

(3)

(4)





0

More privacy in the shower area with shower partitions by Schäfer Trennwandsysteme.

Shower cubicle Typ VK13

- Single shower cubicle with integrated changing area for dry storage of clothing
- Maximum privacy while showering and changing
- Made of high quality 13 mm thick HPL solid grade panels
- Effective and durable finger pinch protection
- optionally available
- High-quality anodised aluminium hardware system
- Very robust and waterproof construction
- Wide range of decors and colours

Shower cubicle type VKH13

- More privacy for showering and changing with single shower dividing walls
- Very robust and waterproof construction
- Made of 13 mm thick HPL solid grade panels
- Smooth surfaces for effective & fast cleaning
- Wide range of colours


VITRUM. The elegant glass variant

- Made of high-quality and robust (ESG-H) safety glass • Completely waterproof construction
- Extremely easy to clean
- Design, colour, and size to customer requirements
- Colour selection according to RAL colour chart

Shower cubicle type EF-3

- Separate individual shower dividing walls offer more
- privacy in the shower area
- Individual in layout and design
- Robust and sturdy construction
- Made of 36 mm thick sandwich elements with
- 3 mm HPL overlay on both sides
- Quick cleaning due to smooth surfaces

Shower partitions



- Individual motif prints create a unique shower area
- Smooth surfaces ensure a harmonious look and quick cleaning
- Robust sandwich elements with 3 mm HPL overlay guarantee a durable and wellkept facility, even with heavy use



00



Shower partition wall type EF-3
More privacy in the shower area
Ideal splash protection
Large variety of decors and colours



Wet room doors







(4) Higl • Th (5) • Hi • O (6) • Al Ju (7) • St (8)

Gl
to
(9)
Do

1

(9)

Wet room doors, type NT 40

Completely waterproof

(1)

(2)

(3)

Ť

(2)

(3)

(5)

(7)

r.

- Element thickness 40 mm
- Element filling over the entire area using
- polystyrene rigid foam
- Cover layers made of 3 mm HPL solid core panels,
- permanently glued to an all-round plastic frame
- Frame reinforced by internal PUR rigid foam frame
- Very stable, yet lightweight construction
- Installed as flush or rebated version depending
- on customer requirements
- Optionally also available as a fire door
- (T30) with 50 mm element thickness

High-quality aluminium frames

Suitable for wet rooms and swimming poolsFrames available in various finishes and design variants

Mortice locks

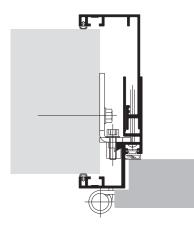
- Made of brass and stainless steel
- Ensure permanent functionality
- A wide variety of fittings to choose from: e.g. toilet locks,
- panic fittings or push-button combinations

High-quality stainless steel hinges

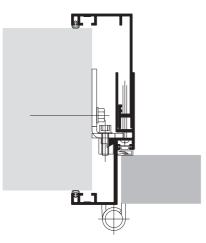
- Their stability ensures long-term functioning of the door
- Hinges flush with the doorOptimally matched to the frame construction
- Aluminium handle set with toilet lock. Just one of many fitting options
- Stainless steel handle set with toilet lock
- Glass cut-outs and portholes can be built in according to customer requirements
- Door closer with slide rail and optional lock



Aluminium frame type Hardline for rabbeted doors



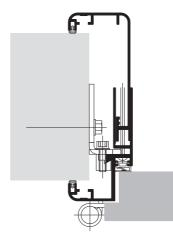
Aluminium frame type Hardline for dulled doors

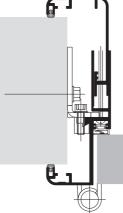


Aluminium frame type Hardline for glass doors

Aluminium frame type Modernline for rabbeted doors

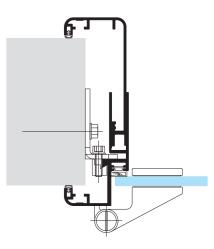
Aluminium frame type Modernline for dulled doors





This is just a choice of possible frames from our partner Küffner. There are more alternative frames on www.kueffner.de

Aluminium frame type Modernline for glass doors



Sculleries





Stylish and elegant partitioning.



Individual customised sculleries

- Worktops are customised and made of 13 mm HPL solid grade laminate
- Perfectly combinable with our HPL products
- Waterproof and extremely robust construction,
- thus also ideal for outdoor use
- Individually customisable in form and dimensions
- All-round black edges
- Smooth surface for a easy cleaning
- Large variety of decors and colours

Wall-mounted construction

- Fitted in a niche with rear and side upstands
- The cut-outs are precisely adapted to the
- scullery dimensions

Wall-mounted with the use of stable bracketsUnlimited design variations in form and dimensions

Accessories

Aluminium

Toilet roll Schäfer AL7001 Spare roll holder Schäfer AL7002 Toilet brush unit Schäfer AL7003 Hook Schäfer AL7011 Hook Schäfer AL7010 Hook with buffer Schäfer AL7007 Buffer Schäfer AL7015









Stainless steel

Toilet roll Schäfer ES6001 Spare roll holder Schäfer ES6002 Toilet brush unit Schäfer ES6003 Hook Schäfer ES6011 Hook Schäfer ES6010 Hook with buffer Schäfer ES6007 Buffer Schäfer ES6015



Toilet roll Schäfer N8001 Spare roll holder Schäfer N8002 Toilet brush unit Schäfer N8003 Hook Schäfer N8010 Hook with buffer Schäfer N8007 Buffer Schäfer N8015











RAL 7038

RAL 9010





.


(1)

۲

۲



Male Schäfer PI1001 Female Schäfer PI1002 Handicapped Schäfer PI1003



Changing tables and child seats

(1)

(2)

(3)

(4)

(5)

Changing table

575 x 735 mm.

Schäfer ZB1010

Changing table

605 x 805 mm.

Schäfer WITSB

Changing table

Schäfer ZB1001

Changing table

500 x 880 mm.

Schäfer ZB1002

from polyethylene,

from polyethylene, 460 x 870 mm.

SGL, white

Sonnenblume from

Gänseblümchen made

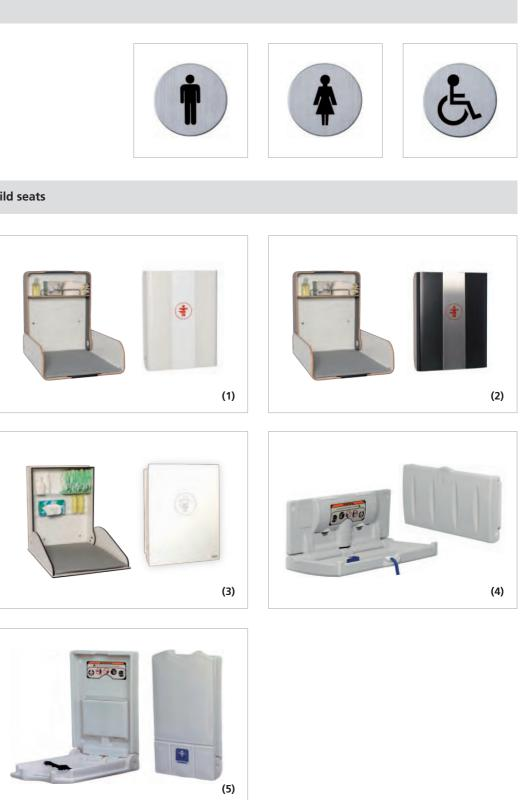
of multiplex board with

HPL coating, anthracite

Changing table Gänseblümchen made of multiplex board with HPL coating, white 575 x 735 mm. Schäfer ZB1009







There may be a difference between printed colours and real colours. We reserve the right to make technical alterations.





Hardware Type VITRUM II





Aluminium one-hand door knob cubicle outside

Aluminium one-hand door knob cubicle inside

Hardware Type VITRUM III

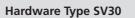


Stainless steel cubicle outside



Stainless steel one-hand door knob one-hand door knob cubicle inside







Aluminium

door handle

Schäfer AL7050



Stainless steel

door handle

Schäfer ES6050



door handle Schäfer N8051

Hardware Type VK13






Aluminium Stainless steel one hand door knob one hand door knob one hand door knob INSAFE

Nylon

Nylon

Aluminium handrail for the product types EF-3 / SVFG40 / SVF30





To the handrail configuration online tool >

To the push handle SLIDESAFE >

We reserve the right to make technical alterations.

Hardware Type EF-3





Aluminium door handle Schäfer AL7050

Stainless steel Nylon door handle door handle Schäfer ES6050



Stainless steel one hand door knob



Aluminium one hand door knob INSAFE





Hardware Type SVFG40 / SVF30



Aluminium

door handle

Schäfer AL7050

3



Stainless steel Nylon door handle Schäfer ES6050 Schäfer N8051



Aluminium one hand door knob INSAFE

•



Aluminium push handle SLIDESAFE







55 x 500 mm

Schäfer ALGS1



handrail

55 x 500 mm



55 x 1.150 mm Schäfer ALGS2



Schäfer ALGS1 LED

push handle

SLIDESAFE



Aluminium one hand door knob INSAFE



Aluminium push handle SLIDESAFE



Aluminium handrail with LED strip 55 x 1.150 mm Schäfer ALGS2 LED



Aluminium handrail, adapted to the door length, always until the top edge of the door Schäfer ALGSV



Aluminium handrail with LED strip, adapted to the door length, always until the top edge of the door Schäfer ALGSV LED



02/23







