# Sanitary rooms for schools and universities





Toilet partition walls and privacy screens

Locker systems

Benches and cloakroom hook rails

Accessorie

Variations of accessories

4-14 15-18 19-22 23 24

## **BEFORE WE** EXPECT TRUST FROM OUR CUSTOMERS, WE PROVIDE EVIDENCE that's as!

#### **ENVIRONMENT & SUSTAINABILITY** that's us!

Sustainable management and careful use of resources are a

matter of course for us and part of our corporate philosophy. This basic idea is consistently integrated and lived in our work

We are proud to be the first certified manufacturer of partition systems and lockers in Germany to operate according to the

We pay attention to a sustainable supply chain in which our products are procured under ecological, economic and

As the first certified manufacturer in the area of partition systems and lockers in Germany, we make an active contribution

to the protection of our earth with this future-oriented

procurement method. We supply almost our entire range

from sustainable wood in accordance with the specifications

**√**1⊷

FSC

FSC" C147242

On request

the products are

FSC<sup>™</sup> certification

available with

processes.

FSC<sup>™</sup> and PEFC guidelines.

**PEFC** - registered

socially just aspects.

FSC<sup>™</sup> - certified

of the FSC™.

PEFC

PEFC/04-31-3143



We are registered in the list of prequalified construction companies with the number 010.049740, proving that we are qualified for the products and services we offer.





With our design-oriented and innovative products, we convince not only our customers, but also national and international committees.



### MADE IN GERMANY that's us!

Our products are manufactured for you at the company site in Horhausen, Rhineland-Palatinate. This is the only way we can guarantee the high guality standards we set for our products.



### PREQUALIFIED that's us!

## **INNOVATIVE & DESIGN-ORIENTED** that's us!









# Toilet partition walls and privacy screens



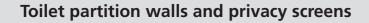




## Certified safety. Exclusive design. Schäfer glass cubicles.

Exclusivity, quality and safety – no other cubicle offers these durable attributes. Glass creates a special, high-quality environment and is also ideally suited for the creation of robust, durable and vandal-proof designs. "Graffiti artists", for example, barely stand a chance. A permanently good impression is maintained. Costs for complex repairs and special cleaning are no longer necessary.

Successful school renovations in the past show the sustainable success that can be achieved with glass cubicles in schools. Vandalism is almost completely avoided. An investment that pays off.



0 0

(







(1)

(2)

(1)

(3)

(4)

#### Toilet partitions made of glass, type VITRUM III

- Fronts and partitions made of high-quality safety glass • Glass offers advantages for cleaning and maintenance • Scribbles made with pens or spray can easily be removed • The lifetime and the high-quality appearance of the sanitary facility last significantly longer
- Fittings made of high-quality stainless steel
- Doors have optional soft-close function for significantly reduced noise

#### Toilet partitions and privacy screens made of glass

- Hygienic solution
- Exclusive choice of materials
- Perfectly coordinated room concept with toilet partitions
- and privacy screens made of glass
- Flush-fitting fronts
- Minimalist fitting systems
- Great design freedom

#### Toilet partitions, type VITRUM II

- Cubicle system made of safety glass (ESG-H)
- Exclusive, durable and easy to clean
- Fittings made of high-quality anodised aluminium
- Optionally, doors can be fitted with a soft-close
- function for significantly reduced noise

#### Toilet partition, type VITRUM II as corner variant

• Made of safety glass (ESG-H) • Wall-mounted glass urinal screens • Particularly easy to clean



use and thereby significantly reduce vandalism.

Marcus Schmitt, planning architect Marcus Schmitt Architekten BDA & NEUMANNarchitektur

## The everyday school experience. Toilet partitions with motif print.

Gloomy and colourless has been yesterday. Today's students want to feel comfortable in all areas of their learning environment. This also includes the sanitary facilities.

The choice of colours and the design of sanitary rooms play an important role. Colours shape the school and university life and influence students' well-being. A pleasant atmosphere should therefore also be created at the sanitary rooms. Combinations of colours and motifs create uniquely themed environments that are brought to life depending on the way they are implemented.

Long-term analysis of school projects, where rooms have been made in an appealing design, show a significant decline in vandalism. Thus, a higher initial investment will pay off in a very short time.







(1)



With the welcoming design of the sanitary rooms, we would like to sensitize the pupils to show more appreciation for the facilities.

Achim Gaiser Office for Construction and Real Estate, Frankfurt am Main

#### EF-3 toilet partition with motif print

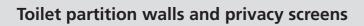
• Suitable for wet and dry rooms

- Excellent design, very stable, completely water resistant
- Flush-fitting fronts make maintenance easier
- Made from 36 mm thick sandwich panels with a 3 mm
- thick HPL layer on both sides
- Integrated stable aluminium frame
- The door rebate is formed by the inner frame
- A silent operation is made by integrated rubber buffer lips,
- a big advantage in normal school life
- Integrated finger protection for even greater safety

#### (2) + (3) + (4)

#### Wall cladding with motif print

- Uniform design concept creates spaces for well-being
- Back walls and toilet partitions in the same design,
- implemented for all areas of the sanitary room
- Very easy to clean
- Individual choice of motif
- Almost countless colour combinations
- The appearance of toilet partitions with motif print
- reduce damages caused by vandalism





The EF-3 WC partitions are truly unique due to large-scale motif prints. Anything is possible - like the example of these pupils' work and pictures from the school chronicle. A positive effect: the pupils identify with the motifs, which helps to prevent damage and vandalism.

0



(2)

(3)

(4)

(1)

6.11 tŧ 113 (2)



(4)

#### Uniform design concept creates orientation and harmony

- Design concept connects sanitary rooms and school buildings architecturally
- Considerable use of coloured design for orientation,
- e.g. on different levels and in groups of buildings

#### EF-3 JUMP toilet partition with floating look

- Recessed feet and recessed headrail create the impression of floating cubicles
- Makes maintenance and cleaning easier
- Construction integrates a disabled toilet. The additional
- support under the side wall offers stability

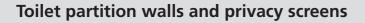
#### The INSAFE toilet lock

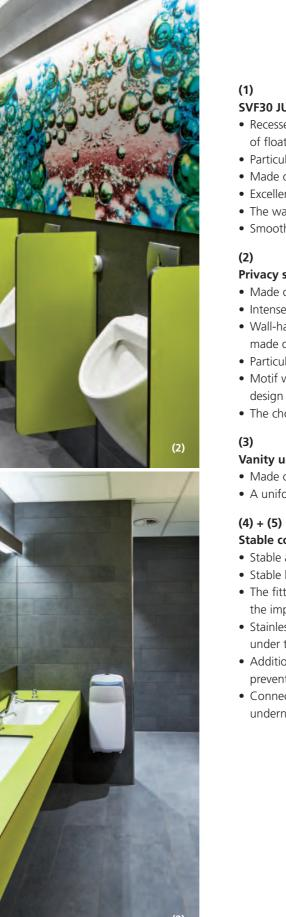
- Large red and white window on the inside of the cubicle
- offers the user a secure feeling of having locked
- Large window at the outside makes it easier to find a free cubicle
- Handle is easy, child-friendly to use
- Made of robust and easy-care aluminium

#### Individual production for every room layout

• Wider doors for people with disabilities • Indicators ensure easy orientation









(1)

#### SVF30 JUMP sanitary partition with floating look

- Recessed supports and headrail create the impression
- of floating cubicles
- Particularly easy to clean
- Made of 30 mm chipboard panels
- Excellent for dry room design
- The wall connections are made by shadow gaps
- Smooth and easy-care fronts

#### Privacy screens

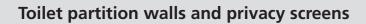
- Made of 13 mm HPL material
- Intense colours create a successful contrast
- Wall-hanging construction using sturdy wall brackets
- made of anodised aluminium
- Particularly easy to clean and hygienic
- Motif walls are another visual highlight and a central design element
- The choice of a motif is left entirely to the customer

#### Vanity units

- Made of 13 mm waterproof HPL material
- A uniform colour and material concept create harmony

#### Stable construction

- Stable aluminium bracket
- Stable headrail, recessed by 150 mm
- The fittings are not visible from the front and create
- the impression of floating cubicles
- Stainless steel or aluminium feet recessed
- under the centre partition
- Additional stabilising with aluminium bracket
- prevents breaking
- Connection between partition and front is done
- underneath the elements using a T-connector



(1) + (2) (3)

1

21



(2)

0

(----

0

0

t

(3)

#### Standard WC partitions

#### Cubicle system type SVF30

- Made of melamine-faced chipboard
- With coloured ABS edging
- The alternative if design is required in addition
- to pure functionality
- Flush-fitting system with smooth fronts, even
- with doors opening outwards
- This is made possible by a special rebate profile
- Allows fast cleaning
- Effective edge protection
- High-quality and attractive appearance

#### Cubicle system type SV30

- Made of melamine-faced chipboard
- The right choice if a stable and easy-care basic system
- type is required
- The ideal toilet partition system for sanitary areas
- that are kept dry
- Through the use of colours a new room concept
- is created again and again





(2) (3) + (4)

(1)

(4)



(1)

(2)

Later

#### VK13 toilet partition in standard construction

- Ideal for use in schools and universities
- Meets the enormous demands of everyday school life
- High stability
- Completely water resistant
- Easy to clean
- Attractive design

#### Everything perfectly under control with INSAFE

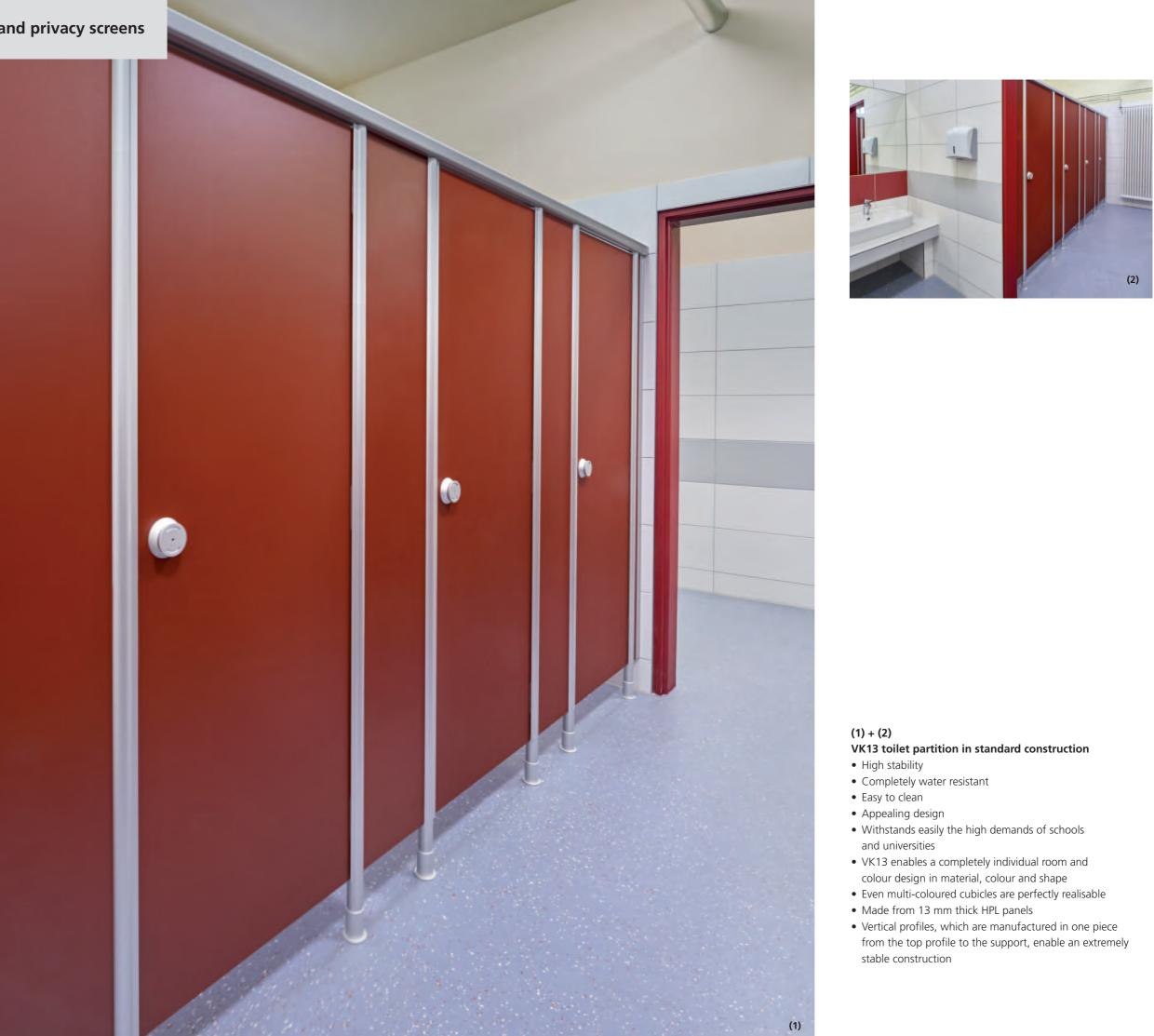
- Large red and white window on the inside of the cubicle offers the user a secure feeling of having locked • Large window at the outside makes it easier to find
- a free cubicle
- Handle is easy, child-friendly to use
- Made of robust and easy-care aluminium

#### All-rounder VK13

- Great freedom of design in material and colour
- Individual room concepts can be created
- Particularly robust and durable
- Maintains an attractive appearance even
- after many years of use
- Colour and size of the back panels can be
- individually designed

In order to meet the needs of people with disabilities, the width of the doors is generous, and they are equipped with an easy-grip handle.

Toilet partition walls and privacy screens

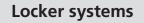


# Locker systems





Stylish and elegant partitioning.



4 N



- Complete body made of waterproof HPL
- (2)
- can freely be selected • Adapt perfectly to any room layout
- Flush-fitting fronts are a visual highlight • Particularly easy to clean
- (3)
- Triple lockers on an aluminium frame with plinth covering. Only one of many possible variants • Motif is pressed into the HPL board during manufacture
- (4)

(1)





#### Schäfer lockers type GVKF13

#### Everything well stowed

- School items and clothing are kept safely and hygienically • GVKF13 is ideal for the hectic and turbulent school
- and university life
- Extremely robust and durable
- Motifs are selected individually by the customer

#### Individual planning

• Dimensions and divisions of the lockers

#### Motif design

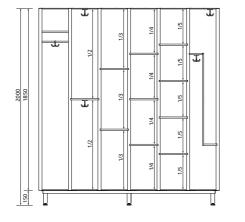
• This creates a robust and durable surface

#### **Cleverly integrated**

• Locker system with integrated waste bins. Just one of many ways to thoughtfully design everyday school life

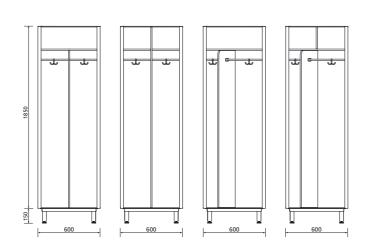






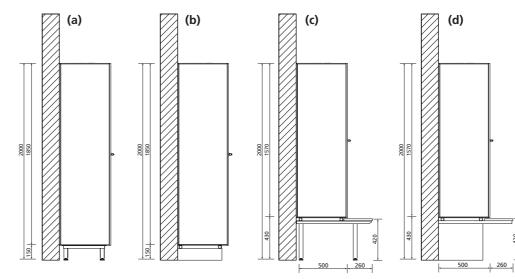
#### Lockers

- Many different types of locker dividers
- Single or double locker
- Multiple locker
- Z lockers
- Helmet and safe deposit boxes
- Sizes and arrangements are individually adapted to the premises



#### Staff cabinets as black and white lockers

- Available in different versions
- Centre partition in the locker separates
- street and work clothes, for example
- Centre partition also possible as a movable version



#### Installation options

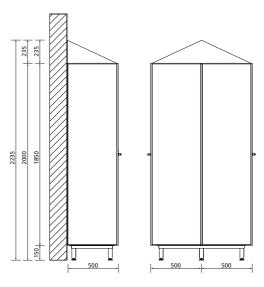
The installation options also depend entirely on the structural situations:

(a) Installation on an aluminum subframe

(b) Installation on a concrete base tiled on site

(c) Installation on an aluminium subframe with an integrated pre-built bench

(d) Installation on a concrete base tiled on site with an integrated pre-built bench



#### Different types of locker tops

Sloping tops prevent bags or other objects from being placed on top of the lockers. An important criterion, especially in a hygiene area.

#### **Equipment and Accessories**

#### (1)

Very stable door stop made of stainless steel for type GVKF13 lockers

- Installed in single, double and Z lockers
- Limited 95° opening angle to
- Damping reduces noise
- Doors are equipped with concealed, maintenance-free stainless steelhinges

#### (2)

## Opening limiter for lockers of type SGVK13/AGVK13

#### Noise dampened

• Guide passes through the body

#### (3)

Interior fittings for a simple locker type GVKF13

- Hat shelf
- Clothes rail
- Sliding double hooks
- Other interior fittings on customer request

#### (4)

Interior fittings of a simple locker type SGVK13/AGVK13

- Hat shelf
- Clothes rail
- Two sliding hooks
- Optional perforation of the locker according to customer requirements

#### (5)

#### Shelf, wardrobe lockers type GVKF13

- Completely closed
- Practical solid core material
- Rounded body corners
- Sturdy and easy to clean

### (6)

- Optional locker bottom made of aluminium tubes
- Water can drip down

#### (7)

• Perforation or slitting of the locker bottom as an option


## (8)

- Locking solutions
- E.g. coin locks
- Additional protection against door theft
- Anti-theft bolts for single, double and Z lockers


## (9)

#### Cylinder lever locks

as the main locking system for staff lockers

















(4)


(9)





(16)

.







## (10)

#### Standard numbering for all locker types

- Silver-coloured plastic number plates with black engraving
- Optionally available in aluminium or stainless steel

#### (11)

• Engraving completely milled

#### (12) + (13) + (14) Key bracelets

- Made of different materials
- Key plates and other locker accessories can be designed individually according to customer requirements

#### (15)

#### Hangers

- Made of break-proof nylon
- Matched to the standard sizes of the wardrobes

#### (16)

• Additional clothing net increases the comfort for visitors


#### (17)

• Coat hanger with additional shoe hook

#### (18)

• Hanger with shoe hook and net

# Benches and cloakroom hook rails










- (1)
- Special hooks made of stainless steel
- Flush-fitting wall mounting done by stainless steel rosettes





#### Hook rails with glass support plate

• 10 mm safety glass

• Satin, clear or coloured glass available

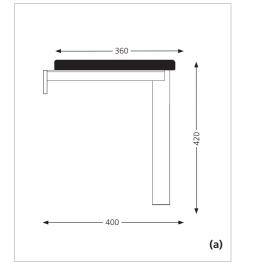
## (2) + (3)

#### Hook rail made of aluminium tubes

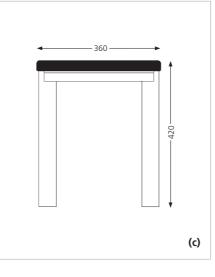
- Triple safety hooks
- Hooks located behind the hook rails provide safety
- No protruding partsRisk of accidents is significantly reduced

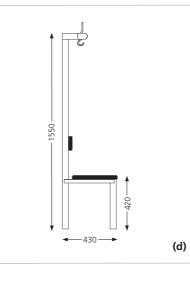


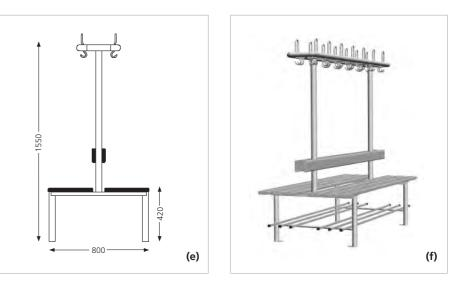
#### Variants of benches:



(b)







- Bench with front support and wall attachment
- Foot free bench with wall attachment (masonry must be sufficiently stable for this attachment)
- Bench as a free standing bench construction
- Single-sided bench with hook rail and backrest
- Double-sided bench with hook rail and backrest

• Bench with shoe rack, available for all types Subject to technical alteration.

#### Accessories

#### Aluminium

Toilet roll Schäfer AL7001 Spare roll holder Schäfer AL7002 Toilet brush unit Schäfer AL7003 Hook Schäfer AL7011 Hook Schäfer AL7010 Hook with buffer Schäfer AL7007 Buffer Schäfer AL7015











.

-00

۲

#### Stainless steel

Toilet roll Schäfer ES6001 Spare roll holder Schäfer ES6002 Toilet brush unit Schäfer ES6003 Hook Schäfer ES6010 Hook with buffer Schäfer ES6007 Buffer Schäfer ES6015










#### Nylon

Toilet roll Schäfer N8001 Spare roll holder Schäfer N8002 Toilet brush unit Schäfer N8003 Hook Schäfer N8010 Hook with buffer Schäfer N8007 Buffer Schäfer N8015







### Indicator stainless steel

Male Schäfer PI1001 Female Schäfer PI1002 Handicapped Schäfer PI1003





#### Hardware Type VITRUM II





Aluminium cubicle outside

Aluminium one-hand door knob one-hand door knob cubicle inside

#### Hardware Type VITRUM III



Stainless steel cubicle outside



Stainless steel one-hand door knob one-hand door knob cubicle inside

### Hardware Type SV30



Aluminium

door handle

Schäfer AL7050



Stainless steel

Schäfer ES6050

door handle



door handle Schäfer N8051

Nylon

#### Hardware Type VK13








Aluminium Stainless steel one hand door knob one hand door knob one hand door knob INSAFE

Nylon

Aluminium handrail for the product types EF-3 / SVFG40 / SVF30



handrail

with LED strip

55 x 500 mm

Schäfer ALGS1 LED

handrail

55 x 500 mm

Schäfer ALGS1



Aluminium

handrail

55 x 1.150 mm Schäfer ALGS2

To the handrail configuration online tool >

To the push handle SLIDESAFE >

We reserve the right to make technical alterations.

#### Hardware Type EF-3





Aluminium door handle Schäfer AL7050

Stainless steel Nylon door handle Schäfer ES6050



Stainless steel one hand door knob



Aluminium one hand door knob INSAFE



push handle SLIDESAFE



Aluminium

door handle

Schäfer AL7050



Schäfer ES6050

Stainless steel door handle door handle



Schäfer N8051

Aluminium one hand door knob

INSAFE



Aluminium push handle SLIDESAFE







Aluminium one hand door knob INSAFE



Aluminium push handle SLIDESAFE



Aluminium handrail with LED strip 55 x 1.150 mm Schäfer ALGS2 LED



Aluminium handrail, adapted to the door length, edge of the door Schäfer ALGSV



Aluminium handrail with LED strip, always until the top adapted to the door length, always until the top edge of the door Schäfer ALGSV LED



02/23







