Swimming pools and wellness facilities





Stylish and elegant partitioning.

Locker systems

Changing cubicles

Equipment solutions for visitors with physical disabilities

Benches and hook rails

Vanity and hair drying units

Safe deposit systems, shelves and storage spaces

Shower partitions

Wet room doors

Toilet partitions and privacy screens

Accessories

Variations of accessories

10-17 18-19 20-23 24-27 28-31 32-33 34-36 37-39 40 41

4-9

BEFORE WE EXPECT TRUST FROM OUR CUSTOMERS, WE PROVIDE EVIDENCE that's as!

ENVIRONMENT & SUSTAINABILITY that's us!

Sustainable management and careful use of resources are a

matter of course for us and part of our corporate philosophy. This basic idea is consistently integrated and lived in our work

We are proud to be the first certified manufacturer of partition systems and lockers in Germany to operate according to the

We pay attention to a sustainable supply chain in which our products are procured under ecological, economic and

As the first certified manufacturer in the area of partition systems and lockers in Germany, we make an active contribution

to the protection of our earth with this future-oriented

procurement method. We supply almost our entire range

from sustainable wood in accordance with the specifications

√ ₇~

FSC

FSC" C147242

On request

the products are

FSC[™] certification

available with

processes.

FSC[™] and PEFC guidelines.

PEFC - registered

socially just aspects.

FSC[™] - certified

of the FSC™.

PEFC

PEFC/04-31-3143



We are registered in the list of prequalified construction companies with the number 010.049740, proving that we are qualified for the products and services we offer.





With our design-oriented and innovative products, we convince not only our customers, but also national and international committees.



MADE IN GERMANY that's us!

Our products are manufactured for you at the company site in Horhausen, Rhineland-Palatinate. This is the only way we can guarantee the high guality standards we set for our products.



PREQUALIFIED that's us!

INNOVATIVE & DESIGN-ORIENTED that's us!









Locker systems





Stylish and elegant partitioning.





Advantages of motif printing in public swimming pools:

- Visually appealing design
- Prevents vandalism
- Useful for orientation purposes
- Choice of motif according to customer requirements

Locker systems type GVKF13

- Front made with customer-specific motifComplete body made of waterproof HPLExtremely robust and durable
- Flush-fitting, easy-to-clean frontsVisually very appealingLocker numbering using riveted plastic plate
- Motifs are made individually according to
- customer requirements
- Cloakroom locker systems thus become a design
- element of the overall architecture
- Various designs for divisions inside the lockerMany different numbering optionsWith this variant: engraving on the HPL plate (optional)

Locker systems

354 - 361

(5)

Locker system type GVKF13

(1)

(2)

(3)

(4)

(5)

Mounted on central support feet
Extremely simplified cleaning. Cost savings compared to concrete and tiled bases
Permanently hygienic

Cloakroom locker system type SGVK13

On customer base with pre-built bench
Comfortable and elegant solution
User comfort and easy to clean
Different colour combinations for individual accents

Locker design

Different locking systems availableLarge selection of numbering variants

Locker system type GVKF13

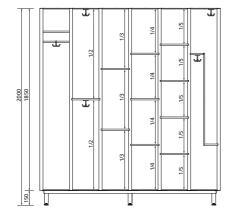
On base tiled on siteSpecial accents with variations in colour designCan be made according to customer requirements

Locker system type GVKF13

- Completely flush fronts
- Calm optic
- Variable locker body construction
- Locker dimensions and individual divisions
- according to construction project

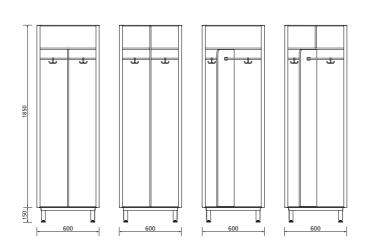






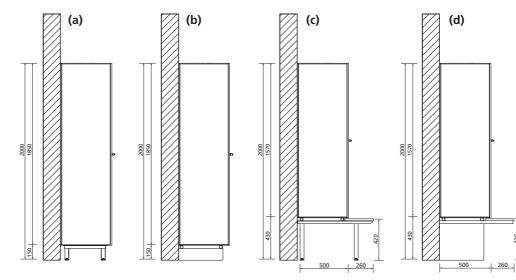
Lockers

- Many different types of locker dividers
- Single or double locker
- Multiple locker
- Z lockers
- Helmet and safe deposit boxes
- Sizes and arrangements are individually adapted to the premises



Staff cabinets as black and white lockers

- Available in different versions
- Centre partition in the locker separates
- street and work clothes, for example
- Centre partition also possible as a movable version



Installation options

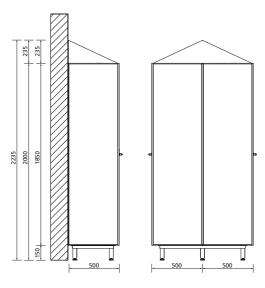
The installation options also depend entirely on the structural situations:

(a) Installation on an aluminum subframe

(b) Installation on a concrete base tiled on site

(c) Installation on an aluminium subframe with an integrated pre-built bench

(d) Installation on a concrete base tiled on site with an integrated pre-built bench



Different types of locker tops

Sloping tops prevent bags or other objects from being placed on top of the lockers. An important criterion, especially in a hygiene area.

Equipment and Accessories

(1)

Very stable door stop made of stainless steel for type GVKF13 lockers

- Installed in single, double and Z lockers
- Limited 95° opening angle to
- Damping reduces noise
- Doors are equipped with concealed, maintenance-free stainless steelhinges

(2)

Opening limiter for lockers of type SGVK13/AGVK13

Noise dampened

• Guide passes through the body

(3)

Interior fittings for a simple locker type GVKF13

- Hat shelf
- Clothes rail
- Sliding double hooks
- Other interior fittings on customer request

(4)

Interior fittings of a simple locker type SGVK13/AGVK13

- Hat shelf
- Clothes rail
- Two sliding hooks
- Optional perforation of the locker according to customer requirements

(5)

Shelf, wardrobe lockers type GVKF13

- Completely closed
- Practical solid core material
- Rounded body corners
- Sturdy and easy to clean

(6)

- Optional locker bottom made of aluminium tubes
- Water can drip down

(7)

• Perforation or slitting of the locker bottom as an option


(8)

- Locking solutions
- E.g. coin locks
- Additional protection against door theft
- Anti-theft bolts for single, double and Z lockers


(9)

Cylinder lever locks

as the main locking system for staff lockers






















.





(9)



(16)

(10)

Standard numbering for all locker types

- Silver-coloured plastic number plates with black engraving
- Optionally available in aluminium or stainless steel

(11)

• Engraving completely milled

(12) + (13) + (14) Key bracelets

- Made of different materials
- Key plates and other locker accessories can be designed individually according to customer requirements

(15)

Hangers

- Made of break-proof nylon
- Matched to the standard sizes of the wardrobes

(16)

• Additional clothing net increases the comfort for visitors

(17)

• Coat hanger with additional shoe hook

(18)

• Hanger with shoe hook and net

Changing cubicles







Advantages for the use of glass in swimming pools:

• 100% recyclable • Aesthetic design • Colours can be reordered • Easy to clean • Durable

Changing cubicles type VITRUM WK

• Combined rows of changing cubicles and cloakroom lockers made of glass (ESG-H)

• Optimal visitor orientation using colour choice and barrier

system to separate the aisles

Changing cubicle system type VITRUM WK and hair drying stations

• Foot-free front

• Hair drying stations with real wood surface

• Wall claddings made of mirror glass

• Safe deposit boxes built under the vanity top

Cubicle benches

• On a base tiled by the customer • Benches support the entire construction • No additional support feet required

Central middle foot

• Installation under the cubicle bench • Support feet in the front therefore largely unnecessary

Storage for changing cubicles

• Milled rubber lip serves as a door buffer

Central locking device incl. bench

• Simultaneous locking of the cubicle door • Emergency unlocking possible from the outside



Changing cubicles type VITRUM WKConstructed in safety glass (ESG-H)

Constructed in safety glass (ESG-H)
Particularly easy to clean
Very elegant variant

Changing cubicles with VITRUM GS lockers positioned directly opposite

High quality safety glass (ESG-H)Comply with the strict test criteria of the TÜV

Communal changing area type VITRUM II WK

• Infinite variety of glass colours

• Easy cleaning

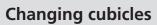
• High resistance to mechanical damage

• Elegant design


• Perfect look even after many years of use

• Generously designed lettering serves as a design element

and aid to orientation







Family and individual changing cubicles type EF-3 WK

- Ideal for high-quality changing areas
- Excellent design
- Very stable

(1)

(2)

(3)


Completely water resistant

Changing cubicle systems type EF-3 WK

- On-site concrete bases under the cubicle bench
- Complete construction is supported by the benches
- This eliminates the need for support feet in the front
- Calm optic
- Very stable
- Made visually more attractive by adding a glass end wall with a motif print and integrated safe deposit boxes

Changing cubicle system type EF-3

- Spacious family changing cubicle offers sufficient
- space for bathers
- Stick-on pictograms serve as orientation aid
- Waterproof construction



Communal changing area type VK13

- Waterproof entry-level model for the swimming pool area
- Very stable and easy to clean
- Sturdy and durable construction
- Numbered circles stuck on the doors serve for easy
- and quick orientation
- Additional pictograms with the cabin lettering including
- Braille on the partition wall

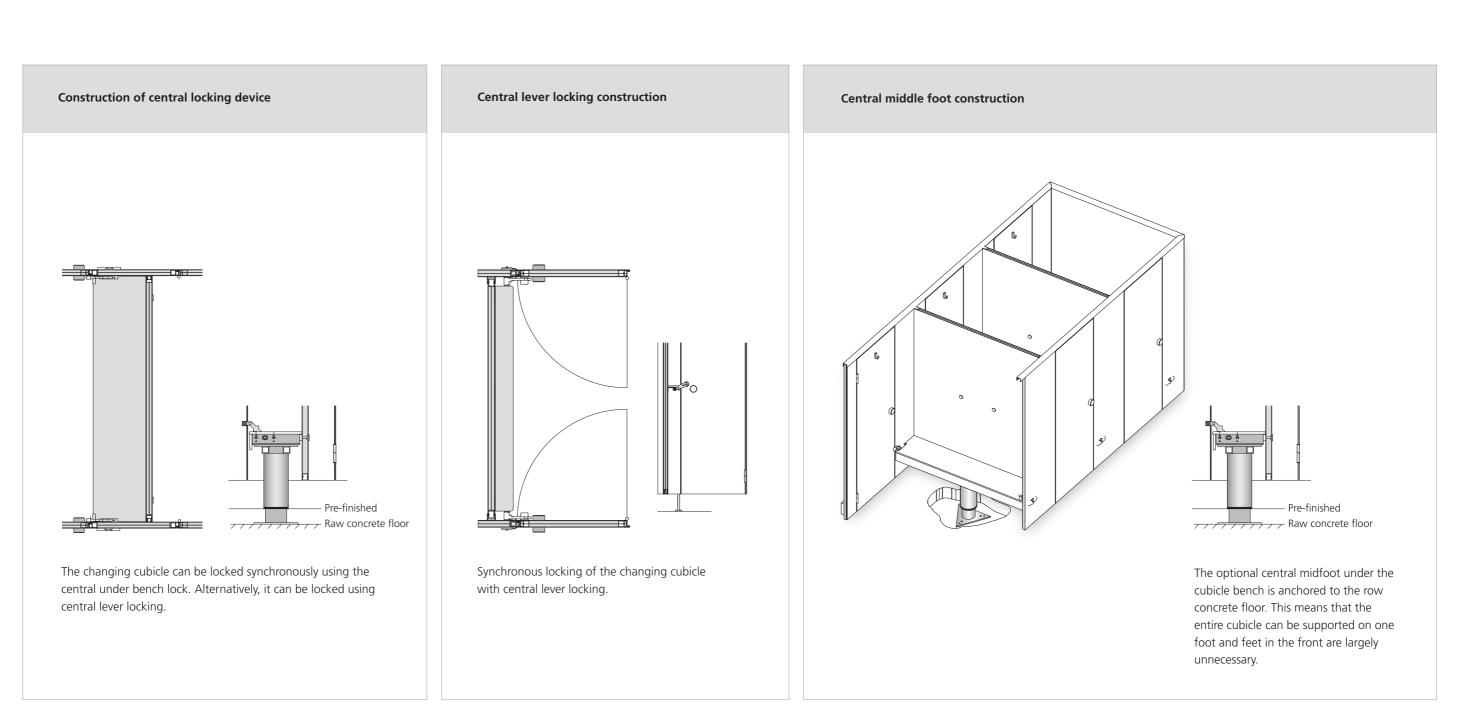
Changing cubicles type VK13 WK

- The colour selection is entirely according
- to customer requirements
- Colour combinations are a design element
- and an aid to orientation
- Countless possible colour combinations
- allow the greatest possible scope for design

Central locking device

- Central locking under the cubicle bench seat
- Simultaneous locking and opening of the cabin doors
- Emergency unlocking from outside possible







6 ((

00

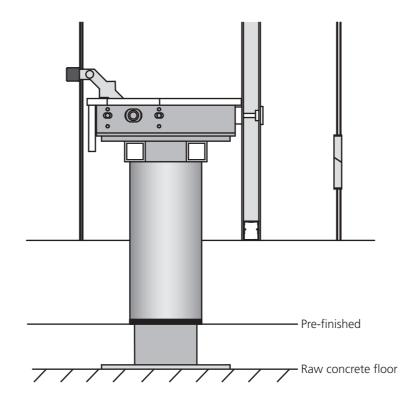
Changing cubicles with a central middle foot: good looking and money saving at the same time!

• Up to 75% less feet • Less cleaning effort • Lower cleaning costs • Less damage from cleaning machines • Floating look improves appearance



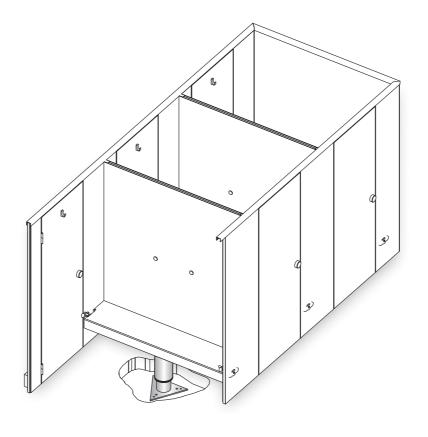
For comparison: changing cubicle with support feet in the front





Exan chan Qty c Supp Hour ofa Clear per Clear per c Clear per Clea per y

Cos Est. o char



The central middle foot: the load-bearing structure with a long-term perspective.

- Central feet under the cubicle benches are anchored
- to the bare floor and support the entire cubicle system
- Feet in the front are largely unnecessary
- This has advantages for long cubicle life:
- more hygienic
- lower cleaning costs
- less damage from cleaning machines
- top class look

mple nging cubicles	with supports	with central support
of changing cubicles	40	40
ports per cubicle	4	1
irly wages cleaning person	23,00€	23,00€
aning effort support	15 sec.	10 sec.
aning effort day	40 min.	6,7 min.
aning effort year	244 Std.	41 Std.
aning costs of supports year	5.612,00€	943,00 €
ts savings per year	4.669,00 €	
costs of the central supp nging cubicles	18.000,00€	
ortization after years,	4	

Equipment solutions for visitors with physical disabilities











(1) + (2) + (3)

Glass changing cubicle type VITRUM WK with hair drying station and wash basin

• Made of safety glass (ESG-H)

- Generously designed cubicle with sliding doors.
- The sliding doors are offset so that you can easily switch
- from a street wheelchair to a swimming pool
- wheelchair in the cubicle. The sliding handle in the changing area is helpful here
- Directly connected hair drying station made of HPL
- solid core panels with a built-in, accessible and
- height-optimised wash basin
- Height-optimised door handles
- Pictograms on the doors make the cubicle use clear
- Completely water-resistant construction
- Cubicle offers generous space for moving around
- The seat has a side support bar and an additional
- comfort handle on the cross support

Cloakroom lockers made of glass

(4)

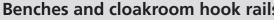
- Accessible lockers made of glass (ESG-H)
- Directly opposite changing cubicles
- Different options for locker width, depth and height
- Very easily adapted to structural conditions
- Optional numbering in Braille

Benches and cloakroom hook rails





Benches and cloakroom hook rails





(2)

(3)

(4)



111111



0



(1)

Spacious changing area

- Freestanding benches for the changing room area • Made to order
- Comfortable seat height and width
- Easy to clean and hygienic surfaces
- Sturdy aluminium base frame clad with
- 13 mm thick HPL panels
- The combination of different colours creates accents

The exclusive variant

• Cloakroom lockers made of glass • Bench supports made of lacquered solid wood

Large amount of space

• Large seating area in the middle with wooden slats on customer base • Additional benches at the locker

Functional changing area

• Benches made of sturdy, easy-care HPL and additional hook rail • Particularly easy to clean



- (1)
- Satin, clear or coloured glass available
- Special hooks made of stainless steel • Flush-fitting wall mounting done by stainless steel rosettes

(2) + (3)

- Hooks located behind the hook rails provide safety
- No protruding parts • Risk of accidents is significantly reduced





Hook rails with glass support plate

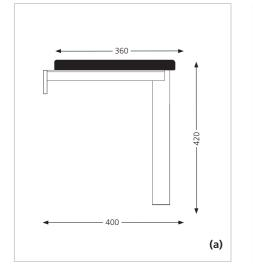
• 10 mm safety glass

Hook rail made of aluminium tubes

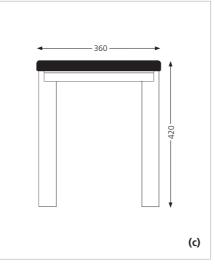
• Triple safety hooks

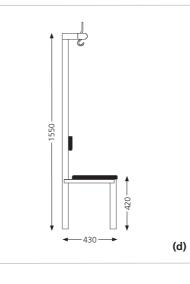


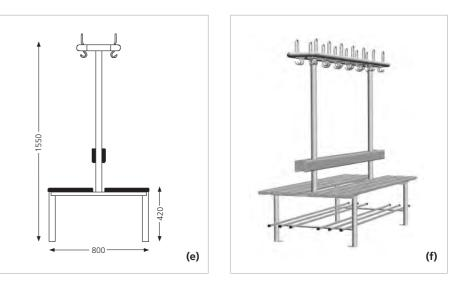
Variants of benches:



(b)







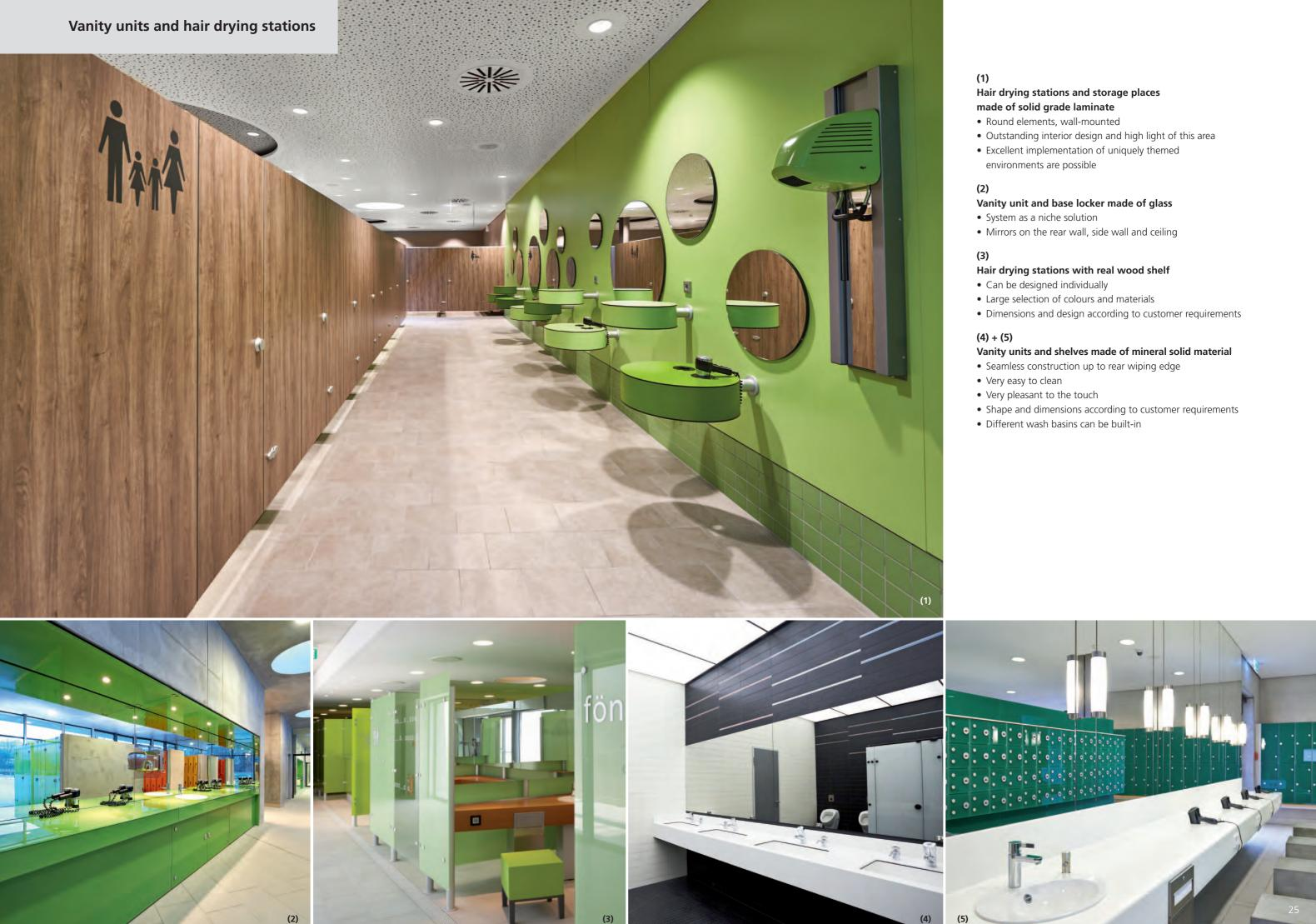
- Bench with front support and wall attachment
- Foot free bench with wall attachment (masonry must be sufficiently stable for this attachment)
- Bench as a free standing bench construction
- Single-sided bench with hook rail and backrest
- Double-sided bench with hook rail and backrest

• Bench with shoe rack, available for all types Subject to technical alteration.

Vanity units and hair drying stations







Vanity units and hair drying stations

CAD

....

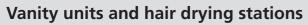
(1)

- Hair drying stations.
 Individually customisable and tailored to the overall design
 Large selection of colours and materials
- Robust and durable constructions
- Easy to clean

(2)

Harmoniously integrated vanity unit solution type VKW made of high-quality, waterproof HPL solid grade panels





(1) (2) (3)

Attractive glass design • The washbasin system and changing room made of high-quality (ESG-H) safety glass are easy to clean and perfectly integrated into the overall concept







1

One of many design options

• Vanity unit with countertop washbasin

Multifunctional vanity unit system

• Waterproof, robust and easy to clean system with generous storage space, can also be used as a changing table • Washbasin also serves as a baby bath tub • Shelves and base lockers offer additional storage space



Rear wall vanity unit. This can be equipped with a rabbet for the elegant and flush mounting of a mirror if desired.



Vanity unit door with round opening. Doors are equipped either with handles or with a cylinder lock.



Vanity unit door with access flap for paper towels. Just one of many design options.

Safe deposit systems, shelves and storage spaces






Stylish and elegant partitioning.

sadher

Net







(2) (3)

(1)

(4)

1000

Safe deposit system type VITRUM GS

- Doors made of safety glass
- Customised motif
- Very functional and exclusive overall solution
- Safe deposit boxes flush with the glass front

Safe deposit system and storage shelf type GVKF13

• Doors and shelf made of 13 mm solid core panels • Free choice of compartments and sizes


Safe deposit system type VITRUM GS

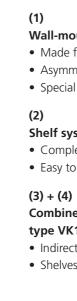
- Doors and panels made of safety glass
- Body made of HPL
- Integrated finger pinch protection

Helmet compartments

• Recessed flush into a niche • Particularly space-saving variant

	•	•	•	•
•	•	•	•	•
•	•	•	•	•
•	•	•	•	•
•	•	•	•	•





ATRATICAL

(2)

123

122



Wall-mounted shelf system

• Made from 13 mm solid grade panels Asymmetrical compartment division • Special design effect and very user friendly

Shelf systems, type VK13

• Completely waterproof, sturdy and durable • Easy to clean


Combined storage space and safe deposit boxes type VK13

• Indirect lighting on site as a design element • Shelves are partially recessed into a niche

Shower partitions







More privacy in the shower area with shower partitions by Schäfer Trennwandsysteme.

VITRUM. The elegant glass variant

Made of high-quality and robust (ESG-H) safety glass
Completely waterproof construction
Extremely easy to clean
Design, colour, and size to customer requirements

Shower partition wall type EF-3

More privacy in the shower areaIdeal splash protectionLarge variety of decors and colours

Shower cubicle Typ VK13

- Single shower cubicle with integrated changing area
- for dry storage of clothing
- Maximum privacy while showering and changing
- Made of high quality 13 mm thick HPL solid grade panels
- Effective and durable finger pinch protection
- optionally available
- High-quality anodised aluminium hardware system
- Very robust and waterproof construction
- Wide range of decors and colours

Wet room doors





Stylish and elegant partitioning.





(9)

(8)

(6) (7)

(9)

(8)

Wet room doors type NT 40

• Completely waterproof

(1)

(2)

(3)

(4)

(5)

- Element thickness 40 mm
- Element filling over the entire area using
- polystyrene rigid foam
- Cover layers made of 3 mm HPL solid core panels,
- permanently glued to an all-round plastic frame
- Frame reinforced by internal PUR rigid foam frame
- Very stable, yet lightweight construction
- Installed as flush or rebated version depending
- on customer requirements
- Optionally also available as a fire door
- (T30) with 50 mm element thickness

High-quality aluminium frames

• Suitable for wet rooms and swimming pools • Frames available in various finishes and design variants

Mortice locks

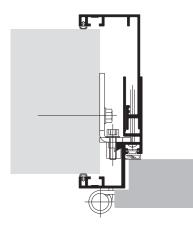
- Made of brass and stainless steel
- Ensure permanent functionality
- A wide variety of fittings to choose from: e.g. toilet locks,
- panic fittings or push-button combinations

High-quality stainless steel hinges

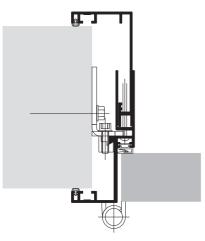
- Their stability ensures long-term functioning of the door
- Hinges flush with the door
- Optimally matched to the frame construction
- Aluminium handle set with toilet lock. Just one of many fitting options
- Stainless steel handle set with toilet lock
- Glass cut-outs and portholes can be built in according to customer requirements
- Door closer with slide rail and optional lock



Aluminium frame type Hardline for rabbeted doors



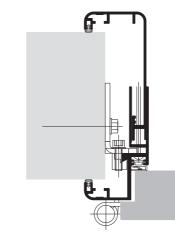
Aluminium frame type Hardline for dulled doors

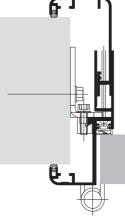


Aluminium frame type Hardline for glass doors

Aluminium frame type Modernline for rabbeted doors

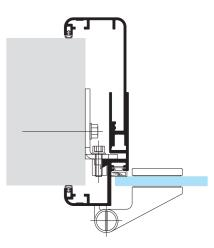
Aluminium frame type Modernline for dulled doors





This is just a choice of possible frames from our partner Küffner. There are more alternative frames on **www.kueffner.de**

Aluminium frame type Modernline for glass doors



Toilet partitions and privacy screens





Stylish and elegant partitioning.

(1) Toil • Ri • C • Ri • C • O

(3)

(2)

M
OI
H
W

• M • Pr bı

Priv ● \/\ ● _

(4)

• M • Re

> • W • W fe

> > W
> > M
> > Dr

(1)

bı







Toilet partitions EF-3 JUMP with floating optic

- Recessed feet and recessed top profile
- Construction looks like a foating optic
- Robust sandwich construction with 3 mm HPL layer
- Completely waterproof
- Optimal partition system for heavily frequented areas

Toilet partitions type VITRUM II

Cubicle system made of safety glass (ESG-H)Exclusive, durable and easy to clean

Privacy screens made of glass

- Wall hanging construction
- Made of enamelled safety glass (ESG-H)
- Mounting by means of discreet aluminium
- or stainless steel brackets
- Hygienic and easy to clean
- Waterproof
- Easy floor cleaning due to the construction
- Colour selection according to RAL colour chart
- Motif prints optionally possible
- Privacy screens will be produced acc. to the
- building site dimension

Privacy screens type VK13

- Wall-mounted privacy screens
- Made of 13 mm solid grade laminate
- Revolving edge is always black
- Installed with durable aluminium holders
- Waterproof
- Wall-mounted structures without bottom support
- feet are particularly hygienic, since floor cleaning
- can then be faster and more efficient
- Wide range of colours available
- Motif prints are optionally available
- Privacy screens will be produced acc. to the
- building site dimension



- Cubicle system type EF-3Made of 36 mm thick sandwich elements
- 3 mm thick HPL layer on both sides and internal torsion-resistant aluminium frame
- Completely waterproof
- Very high stabilityDamping rubber ensures noiseless closing of the doors
- Flush-mounted front panels with excellent easy-clean design

 Wide range of colours and design options



Accessories

Aluminium

Toilet roll Schäfer AL7001 Spare roll holder Schäfer AL7002 Toilet brush unit Schäfer AL7003 Hook Schäfer AL7011 Hook Schäfer AL7010 Hook with buffer Schäfer AL7007 Buffer Schäfer AL7015









Stainless steel

Toilet roll Schäfer ES6001 Spare roll holder Schäfer ES6002 Toilet brush unit Schäfer ES6003 Hook Schäfer ES6011 Hook Schäfer ES6010 Hook with buffer Schäfer ES6007 Buffer Schäfer ES6015












Toilet roll Schäfer N8001 Spare roll holder Schäfer N8002 Toilet brush unit Schäfer N8003 Hook Schäfer N8010 Hook with buffer Schäfer N8007 Buffer Schäfer N8015











RAL 7038 RAL 9010



(4)

Changing table from polyethylene, 460 x 870 mm. Schäfer ZB1001

(5)

Changing table from polyethylene, 500 x 880 mm. Schäfer ZB1002

(6)

Child seat Nest made of 30 mm blockboard, 530 x 590 mm. Schäfer ZB1008



Changing tables and child seats

Indicator stainless steel

(1)

(2)

(3)

Changing table

575 x 735 mm.

Schäfer ZB1010

Gänseblümchen made

of multiplex board with

HPL coating, anthracite

Male

Female

Schäfer PI1001

Schäfer PI1002

Schäfer PI1003

Handicapped

Changing table Gänseblümchen made of multiplex board with HPL coating, white 575 x 735 mm. Schäfer ZB1009

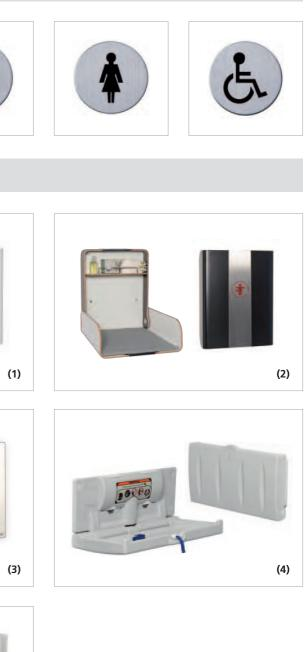






(5)





Variations of accessories

Hardware Type VENTO



Aluminium door handle Schäfer AL7050



Stainless steel door handle

-

cubicle outside



Stainless steel one-hand door knob one-hand door knob cubicle inside

Hardware Type VITRUM II



2

Stainless steel

Schäfer ES6050

door handle

2

Schäfer ES6050

-

Aluminium cubicle outside

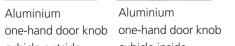
1

Aluminium

door handle

Schäfer AL7050

Hardware Type EF-3



cubicle inside

Hardware Type VITRUM III



Stainless steel one-hand door knob cubicle outside



one-hand door knob cubicle inside

Aluminium

one hand

door knob

INSAFE



Aluminium push handle SLIDESAFE



Aluminium





Hardware Type SVFG40 / SVF30

Stainless steel Nylon door handle door handle Schäfer ES6050 Schäfer N8051



Nylon

door handle



Stainless steel

one hand

door knob

Aluminium one hand door knob INSAFE



Aluminium push handle SLIDESAFE

Hardware Type SV30







Aluminium door handle Schäfer AL7050

Stainless steel door handle Schäfer ES6050

Nylon door handle Schäfer N8051

Hardware Type VK13







Aluminium Stainless steel one hand door knob one hand door knob one hand door knob INSAFE

Nylon

Aluminium handrail for the product types EF-3 / SVFG40 / SVF30



Aluminium

55 x 500 mm

Schäfer ALGS1

handrail





Aluminium handrail with LED strip 55 x 500 mm Schäfer ALGS1 LED

Aluminium handrail 55 x 1.150 mm Schäfer ALGS2

To the handrail configuration online tool >

To the push handle SLIDESAFE >

We reserve the right to make technical alterations.

Aluminium one hand door knob INSAFE



Aluminium push handle SLIDESAFE



Aluminium handrail with LED strip 55 x 1.150 mm Schäfer ALGS2 LED



Aluminium handrail, adapted to the door length, edge of the door Schäfer ALGSV



Aluminium handrail with LED strip, always until the top adapted to the door length, always until the top edge of the door Schäfer ALGSV LED



02/23







